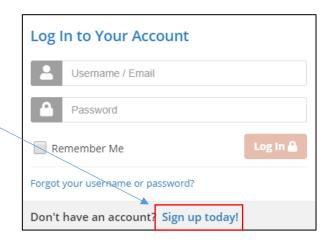
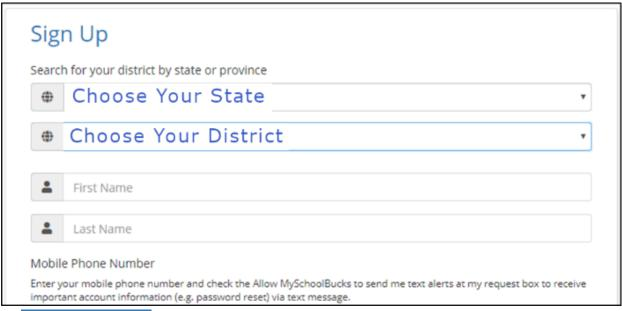
To pay your student's fees or put money on their lunch account, you need to have a MySchoolBucks account. Go to <a href="https://www.myschoolbucks.com">www.myschoolbucks.com</a>. If you have an account, log in. If you do not have an account, click on <a href="mailto:Sign up today">Sign up today</a>!

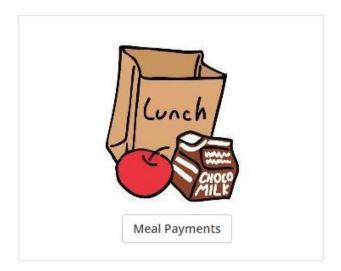


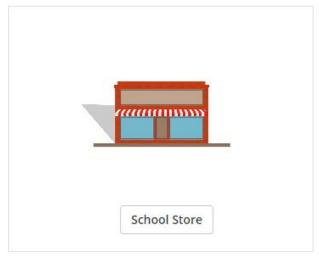
Be sure to choose your state and district from the drop-down menus, then fill out the rest of the form.



Then click Continue to Add A Student and choose your child's school from the drop-down. Fill in the remaining information and click Find Student.

You will end up on the MySchoolBucks landing page. This is where you will land each time you log in in the future. Choose Meal Payments to put money on your student's Café account or School Store to purchase items or pay Tech fees.





Still having trouble? Call MSB support at 1-855-832-5226 Mon-Fri: 7am – 7pm Eastern